19" DYNAmic Free Standing Cabinets F A M I L Y



FAMILY

W=600mm DYNAmic Series Free Standing Cabinets

DYNAmic series Networking / Servering Enclosures, provide maximum optimization resulted to an optimum performance in between quality and added value.

While product gives maximum performance on cabling and networking infrastructure, in parallel provides a very respective economy compared to its quality which is based on high technologic fully automated industry.

The 600 series is available in 10 heights from 12U through to 45U, and in certain sizes a choice of depth is also available including 600, 800 and 1000mm options. Each cabinet is supplied as standard with a glass front door, steel rear door and lift off steel side panels, all of which are lockable. The 800 wide series are starting from 22 to 45U size

The wide product height portfolio meets any U requirement in infrastructure needs.

DYNAmic series have a professional technical but aesthetic look with decorative Aluminium Extruded Housing on the front door; the product range attracts the attention with the mostly environmentally fit and selected color of RAL 9005 Black, and RAL 7035 Light Grey, with fine wrinkle soft touch paint.

The product range allows with 1000mm depth versions, usage in private / low density server and storage applications.

Completely standard and stocked product portfolio, being delivered a single piece assembled product, as shipping configuration the adjustable feet group is included.

DYNAmic Series product range with optimal panel mounting size, and a variety range of accessories enclose the whole expectation of users.



19" DYNAmic Free Standing Cabinets

FAMILY

CONSTRUCTION DETAILS:

Main Profile- Framework- Top/Bottom Cases and Pagoda Style Roof:

Multi Folded Automated Bending technology applied corner profile system, provides a heavy duty structure results to high load capacity of: 600 kgs.

Monoblock multi folded top and bottom cases, tightly fixed to the framework with fixing hardware, fully modular system generated.

Top case has a ready Forced Ventilation (Fan Module) integration housing.

Fan Module installation is from roof, where the Pagoda Style Roof to be removed first. The advantage of this system is, once the Fan Unit needs maintenance or replacement and while the cabinet is carrying integrated active and passive networking devices, than subject to remove some of them to replace the Fan Module Unit. Lande Cabinet Fan Module Unit access is from roof where no interference with the already installed components inside cabinets.

Bottom case integrated with wide cable entry point provides maximum versality. The rubber edged sliding mechanism on the cable entry point at bottom with w=350mmxd=250mm allows large cabling infrastructure applications. On rubber edged sliding mechanism max cable entry opening is w=350xd=150mm. After inserting the cables, the rubber edged mechanism holds and fixes the cables in parallel preventing the cabinet from dust entry.

Pagoda Style Roof located 10mm above the Top Case, allows passive air ventilation via convection, in case of integration with a Fan Unit for forced ventilation intend, the Pagoda style roof allows easy discharge of hot air from cabinet while preventing the cabinet from dripping water or falling dust. Pagoda Style Roof corners and Main Profile juntion are closed with Anthracite Grey and Black color complemental PVC application for aesthetical appearance.





19" DYNAmic Free Standing Cabinets

FAMILY

CONSTRUCTION DETAILS:

Access to enclosure:

Front door is integrated with decorative 2,5mm thickness aluminium extruded frames, full length smoked, shatterproof, antistatic, 4,0mm thickness glass with single point locking handled lock.

Front door Aluminium extruded frame allows, decorative PVC Stripes charming the attraction, Anthracite Grey for RAL 7035 Light Grey Cabinets and Light Grey for RAL 9005 Black cabinets

Front door openning direction is set right to left, but reversible to left to right at site with removing the hinge system. Hinge System is spring loaded easy operating version, which allows you to remove the whole front door from cabinet in seconds.

Alternative doors and panels are available for customer selection.


Side Panels are lockable and removable with barrel style lock, Multifolded bending technology with 8 fold bending provides the rigidity. Easy mechanical locking of panel to main frame with snap capture sytem allows easy attachment of panels and easy removal in seconds while installation in process.

Rear Panels are lockable and removable with barrel style lock, Multifolded bending technology with 8 fold bending provides the rigidity. For best optimized cost conduction to customers, the rear panel designed and created with same mechanical concept and sizes of the side panels. Incase of more mechanical and functional needs as a hinged rear door, there are various design and functionality on the created selection charts, please find them for each product size at related pages.

19" rails of Lande DYNAmic Series Free Standing cabinets are with automated silk-screen U numbering, depends on size 1U to 45U, same from top to bottom or bottom to top results to same U height selection. No matter from where you have started counting. 19" rails are 4 fold bending surfaces, 1,5mm thickness provides the high load capacities. The 19" rails are made of steel with 8-12 micron zinc plating for corrosion resistance. 19" rails are adjustable in depth. For easy adjustment purpose, no need to detach the screws, just ease the screws and slide them in the channels on the top/bottom chasis bends.

Side Horizontal Support Bar in depth; up to 26U the 19'' rails are fixed to just top and bottom case. Higher than 26U the cabinets are integrated with 1 set (left/right), 1,5mm thickness Z type made of Steel + 8-12 micron zinc plated side horizontal support bar.

All design features provide 4 way access to your enclosure and equipments, easy to reach to enclosure and equipments for all infrastucture installations and maintenance needs.





4

Width: 600 mm. Depth: 600 mm.

Width=600mm Depth=600mm

10 different U heights: 12U, 16U, 20U, 22U, 26U, 32U, 36U, 39U, 42U, 45U



ISO 9001:2008 Quality Management System

EN 61587 -1:2012 Mechanical Structures for Electronic Equipment

IEC 297-1, 19" mounting IEC 297-2 Overall cabinet dimentions



CE conform to Env 60950-1:2006 Information Technology Equipment – Safety – Part-1-General Requirement



Environment Friendly; *Environmental awareness *RoHS compliancy *% 100 Recyclable Material

Standard Colors:





RAL 9005 Black

RAL 7035 Light Grey

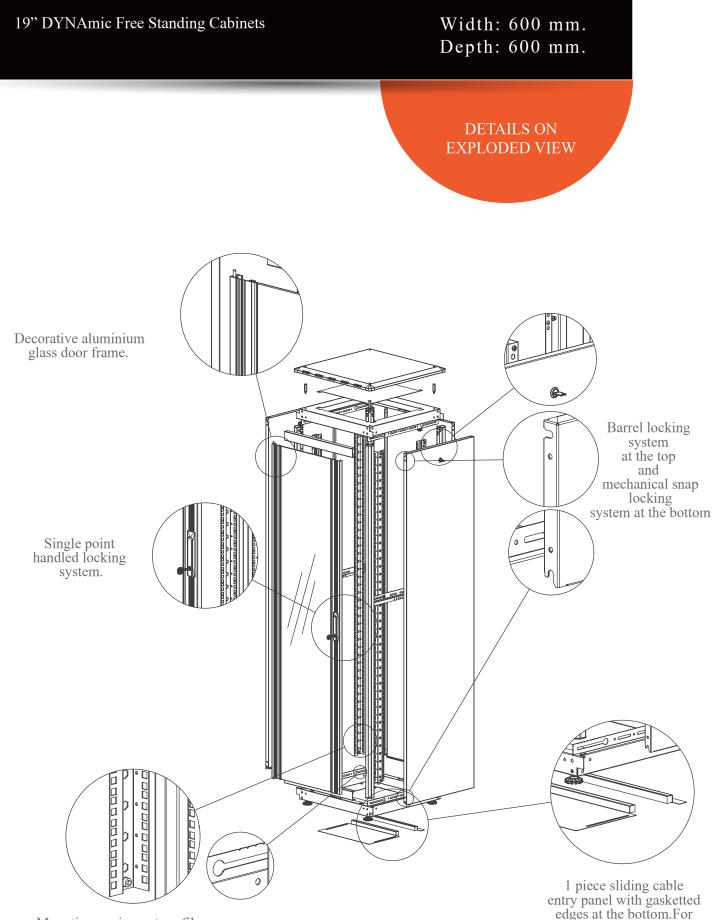
DYNAmic series Networking Enclosures, with 19" w:600mm and d:600mm physical sizes, with max internal usable depth and 10 different height, gives a wide selection chart for users.

*** Please see door options at the end of each product size.



Load Capacity: 600 kgs.

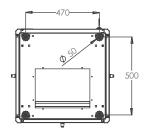




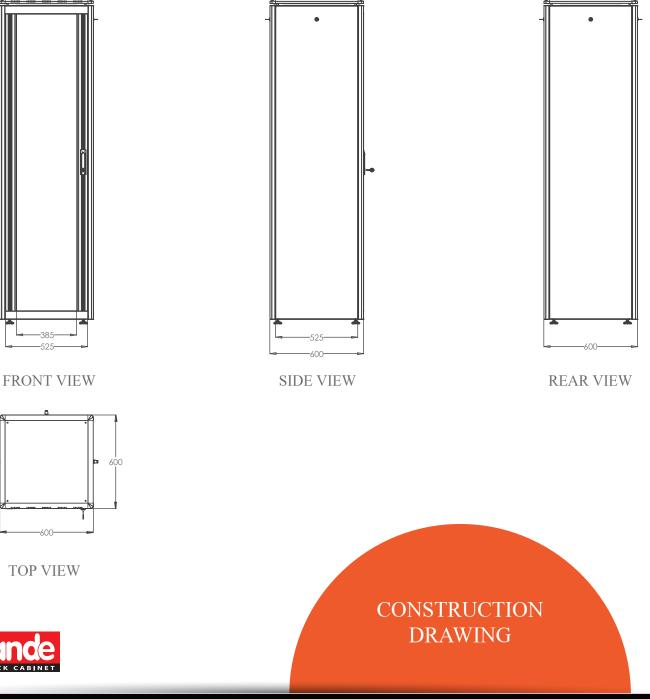
Mounting equipment profile, easy adjustment and remove

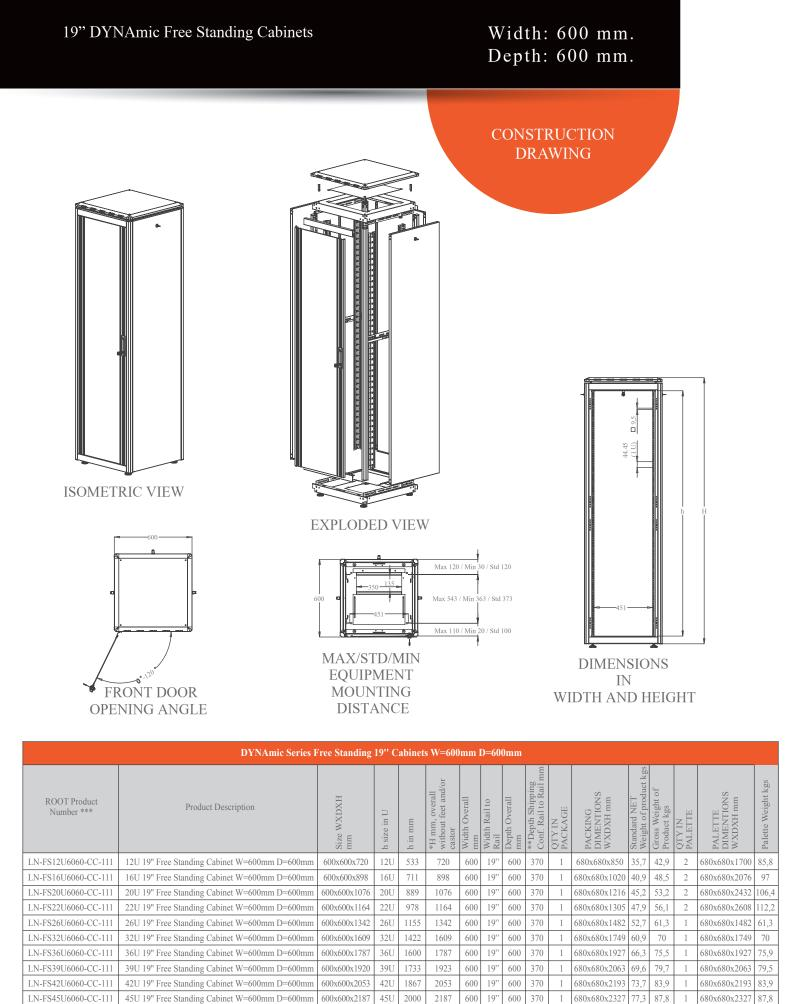
1 piece sliding cable entry panel with gasketted edges at the bottom.For mass cable entry opening w350mmxd135mm





BOTTOM VIEW





* Please add 30mm to H mm once used with Leveling Feet, add 80mm to H mm once used with castor set.

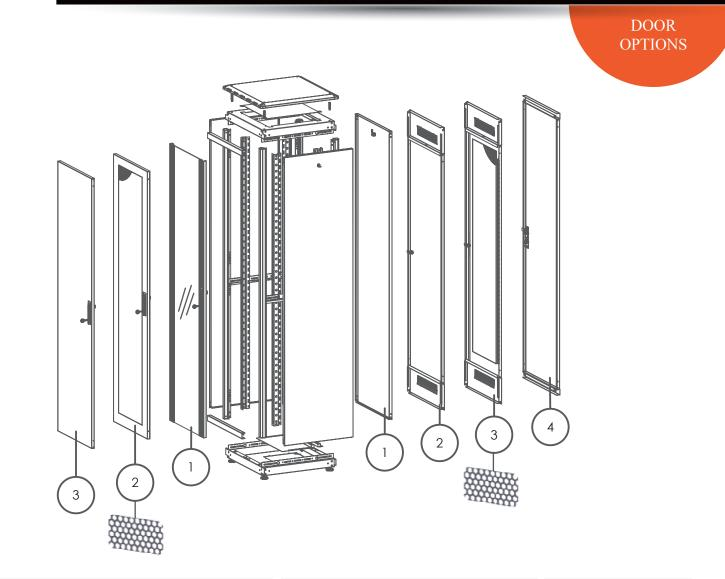
** See min and max Adjustable depth variations on drawings.

***CC= LG for Light Grey RAL 7035 & BL for Black RAL 9005 for customers to define while ordering, for "111" selection please see the door options.



8

Width: 600 mm. Depth: 600 mm.



DYNAmic Free Standing Cabinet W=600mm D=600mm All Heights FRONT DOOR Options

- 0 Without front Door
- 1 Single Openning, Flat Shape, Side Framed Glass Front Door, Single Point Handled Locking.
- 2 Single Openning, Flat Shape, Complete Framed %63 perforated, Solid Metal Front Door, Single Point Handled Locking
- Metal Front Door, Single Point Handled Locking 3 Single Openning, Flat Shape, Complete Solid Metal Front Door, Single Point Handled Locking

DYNAmic Free Standing Cabinet W=600mm D=600mm All Heights REAR DOOR Options

- 0 Without Rear Door
- Solid Metal Panel, Snap locking and Barrel Lock, Single Point Locking
 Single Openning, Flat Shaped, Solid Metal Rear Door, Single Point Barrel Locking, Hinged, Top/bottom Cable entry, and
- Point Barrel Locking, Hinged, Top/bottom Cable entry, and Top/Bottom Metal Bracket Set 3 Single Openning, Flat Shape, Complete Framed %63
- perforated, Solid Metal Rear Door, Single Point Handled Locking, Top/Bottom Metal Bracket Set.4 Single Openning, Flat Shape, Complete Solid Metal Rear,
- Single Openning, Flat Snape, Complete Solid Metal Rear, Single Point Handled Locking, Top/Bottom Metal Bracket Set.

DYNAmic Free Standing Cabinet W=600mm D=600mm All Heights SIDE PANEL Options

- No Side Panel On product
 Two Side Panels, left / right included in shipping
- configuration 2 One Side Panel Only on Left Side
- 3 One Side Panel Only on Right Side

LN-AA XXU WW DD CC

LN Corporate codification beginning letters mentioning Lande in Short Format as LN

AA Family Group of Enclosure; FS for Free Standing cabinets, WM for Wall Mounting Cabinets, SH for Small office Home office Range, SR for Server enclosure Range, SL for Slim series, RS for Home series wall cabinets

XX Numeric Character defining the height of enclosures, depending on model differences between 12 to 45 to be selected from price list, website or catalogue



U U Height Alfanumeric Notation, concrete (non editable- fixed character)

WW The First 2 digits of the width info, 60 for W=600mm, 80 for W=800mm, 54 for W=540mm, 30 for W=300mm Soho 10" enclosure

DD The First 2 digits of the depth info, 45 for D=450mm, 40 for D=400mm, 60 for D=600mm, 80 for D=800mm, 10 for D=1000mm cabinets

CC Color Code, LG for Light Grey RAL 7035, BL for Black RAL 9005

0~ Front Door Variation number, numeric character 1 to $9\,/\,0$ means no front door, standard front door defined in Lande System as option 1., Please select other variations if needed from above door selection drawing. Unless defined option 1 should be delivered

000

0~ Rear Door Variation number, numeric character 1 to $9\,/\,0$ means no rear door, standard rear door defined in Lande System as option 1., Please select other variations if needed from above door selection drawing. Unless defined option 1 should be delivered

0 Side Panel/Door Variation number,numeric character 1 to 9 / 0 means no side panel on product, standard side panel/door defined in Lande System as option 1. Unless defined option 1 should be delivered

www.lande.com.tr

اطلب من ذوي الخبرة بدلا من العلماء 111

Ask the experienced rather than the learned.

Arab Proverb



Width=600mm Depth=800mm

Standard Heights:

10 different U heights: 12U, 16U, 20U, 22U, 26U, 32U, 36U, 39U, 42U, 45U

Standards, and Compliances:



ISO 9001:2008 Quality Management System

EN 61587 -1:2012 Mechanical Structures for Electronic Equipment

IEC 297-1, 19" mounting IEC 297-2 Overall cabinet dimentions

CE





Environment Friendly; *Environmental awareness *RoHS compliancy *% 100 Recyclable Material

Standard Colors:





RAL 9005 Black

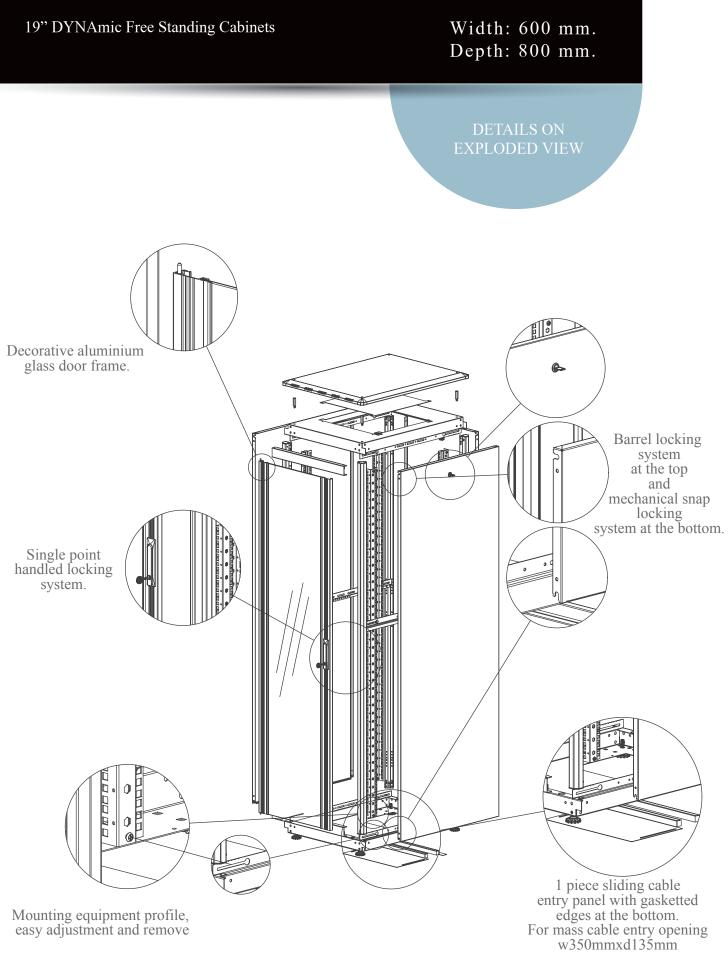
RAL 7035 Light Grey

DYNAmic series Networking Enclosures, with 19" w:600mm and d:800mm physical sizes, with max internal usable depth and 10 different height, gives a wide selection chart for users.

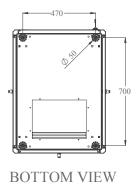
*** Please see door options at the end of each product size.

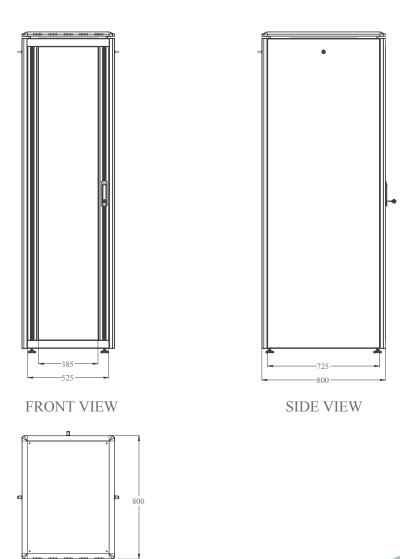



Load Capacity: 600 kgs.











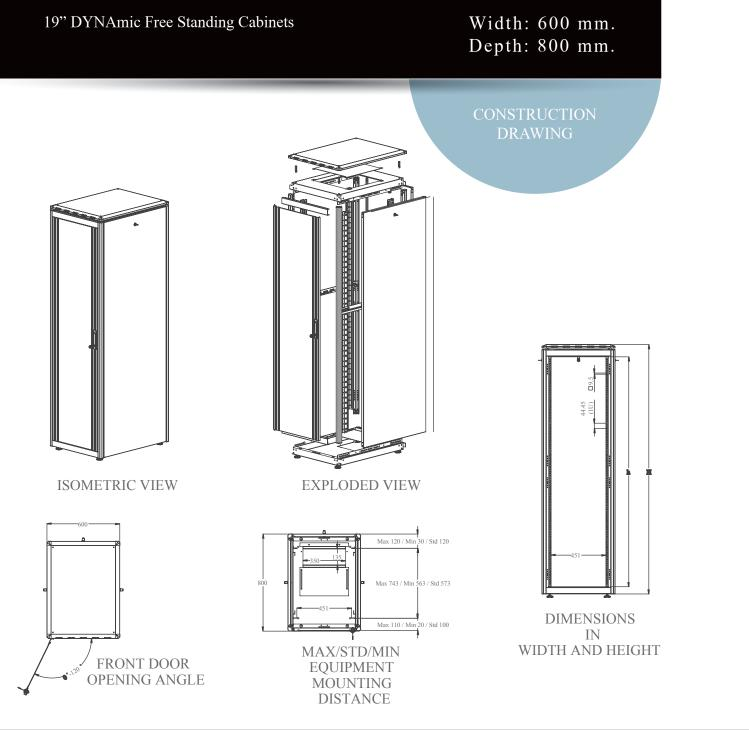
REAR VIEW

CONSTRUCTION DRAWING



-600-

TOP VIEW



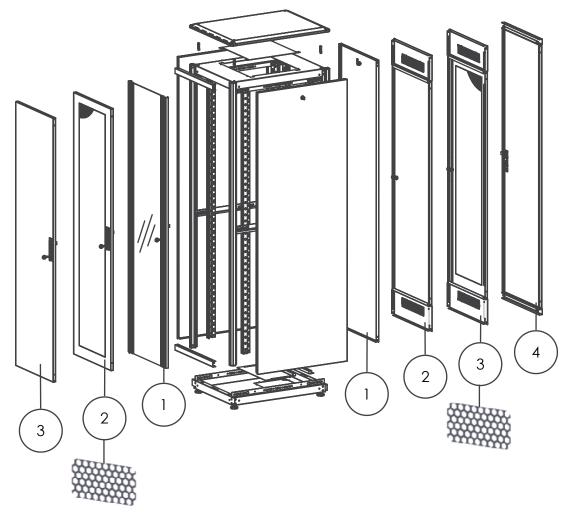
| DYNAmic Series Free Standing 19" Cabinets W=600mm D=800mm | | | | | | | | | | | | | | | | |
|---|---|------------------|-------------|---------|---|---------------------|-----------------------|---------------------|---|-------------------|-----------------------------------|---------------------------------------|--------------------------------|-------------------|-----------------------------------|--------------------|
| ROOT Product Number *** | Product Description | Size WXDXH mm | h size in U | h in mm | *H mm, overall without feet and/or castor | Width Overall mm | Width Rail to Rail | Depth Overall mm | **Depth Shipping Conf. Rail to Rail mm | QTY IN PACKAGE | PACKING DIMENTIONS WXDXH mm | Standard NET Weight of product kgs | Gross Weight of Product kgs | QTY IN PALETTE | PALETTE DIMENTIONS WXDXH mm | Palette Weight kgs |
| LN-FS12U6080-CC-111 | 12U 19" Free Standing Cabinet W=600mm D=800mm | 600X800x720 | 12U | 533 | 720 | 600 | 19" | 800 | 570 | 1 | 680x880x850 | 42,2 | 49,6 | 2 | 680x880x1700 | 99,2 |
| LN-FS16U6080-CC-111 | 16U 19" Free Standing Cabinet W=600mm D=800mm | 600X800x898 | 16U | 711 | 898 | 600 | 19" | 800 | 570 | 1 | 680x880x1020 | 48 | 55,9 | 2 | 680x880x2076 | 111,8 |
| LN-FS20U6080-CC-111 | 20U 19" Free Standing Cabinet W=600mm D=800mm | 600X800x1076 | 20U | 889 | 1076 | 600 | 19" | 800 | 570 | 1 | 680x880x1216 | 55,6 | 61,2 | 2 | 680x880x2432 | 122,4 |
| LN-FS22U6080-CC-111 | 22U 19" Free Standing Cabinet W=600mm D=800mm | 600X800x1164 | 22U | 978 | 1164 | 600 | 19" | 800 | 570 | 1 | 680x880x1305 | 58,6 | 64,2 | 2 | 680x880x2608 | 128,4 |
| LN-FS26U6080-CC-111 | 26U 19" Free Standing Cabinet W=600mm D=800mm | 600X800x1342 | 26U | 1155 | 1342 | 600 | 19" | 800 | 570 | 1 | 680x880x1482 | 60,7 | 69,8 | 1 | 680x880x1482 | 71,8 |
| LN-FS32U6080-CC-111 | 32U 19" Free Standing Cabinet W=600mm D=800mm | 600X800x1609 | 32U | 1422 | 1609 | 600 | 19" | 800 | 570 | 1 | 680x880x1749 | 70 | 79,9 | 1 | 680x880x1749 | 81,9 |
| LN-FS36U6080-CC-111 | 36U 19" Free Standing Cabinet W=600mm D=800mm | 600X800x1787 | 36U | 1600 | 1787 | 600 | 19" | 800 | 570 | 1 | 680x880x1927 | 76,1 | 86,4 | 1 | 680x880x1927 | 88,4 |
| LN-FS39U6080-CC-111 | 39U 19" Free Standing Cabinet W=600mm D=800mm | 600X800x1920 | 39U | 1733 | 1923 | 600 | 19" | 800 | 570 | 1 | 680x880x2063 | 79,3 | 90 | 1 | 680x880x2063 | 92,1 |
| LN-FS42U6080-CC-111 | 42U 19" Free Standing Cabinet W=600mm D=800mm | 600X800x2053 | 42U | 1867 | 2053 | 600 | 19" | 800 | 570 | 1 | 680x880x2193 | 83,7 | 94,7 | 1 | 680x880x2193 | 96,8 |
| LN-FS45U6080-CC-111 | 45U 19" Free Standing Cabinet W=600mm D=800mm | 600X800x2187 | 45U | 2000 | 2187 | 600 | 19" | 800 | 570 | 1 | 680x880x2327 | 87,9 | 99,3 | 1 | 680x880x2327 | 101,3 |

* Please add 30mm to H mm once used with Leveling Feet, add 80mm to H mm once used with castor set.
 ** See min and max Adjustable depth variations on drawings.
 ***CC= LG for Light Grey RAL 7035 & BL for Black RAL 9005 for customers to define while ordering, for "111" selection please see the door options.



Width: 600 mm. Depth: 800 mm.

DOOR OPTIONS



DYNAmic Free Standing Cabinet W=600mm D=800mm All Heights FRONT DOOR Options

- 0 Without front Door
- 1 Single Openning, Flat Shape, Side Framed Glass Front Door, Single Point Handled Locking.
- 2 Single Openning, Flat Shape, Complete Framed %63 perforated, Solid Metal Front Door, Single Point Handled Locking
- Metal Front Door, Single Point Handled Locking 3 Single Openning, Flat Shape, Complete Solid Metal Front Door, Single Point Handled Locking

DYNAmic Free Standing Cabinet W=600mm D=800mm All Heights REAR DOOR Options

- 0 Without Rear Door
- Solid Metal Panel, Snap locking and Barrel Lock, Single Point Locking
 Single Openning, Flat Shaped, Solid Metal Rear Door, Single Point Barrel Locking, Hinged, Top/bottom Cable entry, and
- Top/Bottom Metal Bracket Set 3 Single Openning, Flat Shape, Complete Framed %63
- perforated, Solid Metal Rear Door, Single Point Handled Locking, Top/Bottom Metal Bracket Set.4 Single Openning, Flat Shape, Complete Solid Metal Rear,
- Single Point Handled Locking, Top/Bottom Metal Bracket Set.

DYNAmic Free Standing Cabinet W=600mm D=800mm All Heights SIDE PANEL Options

- No Side Panel On product
 Two Side Panels, left / right included in shipping
- configuration 2 One Side Panel Only on Left Side
- 3 One Side Panel Only on Right Side

LN-AA XXU WW DD CC

LN Corporate codification beginning letters mentioning Lande in Short Format as LN

AA Family Group of Enclosure; FS for Free Standing cabinets, WM for Wall Mounting Cabinets, SH for Small office Home office Range, SR for Server enclosure Range, SL for Slim series, RS for Home series wall cabinets

XX Numeric Character defining the height of enclosures, depending on model differences between 12 to 45 to be selected from price list, website or catalogue



U U Height Alfanumeric Notation, concrete (non editable- fixed character)

WW The First 2 digits of the width info, 60 for W=600mm, 80 for W=800mm, 54 for W=540mm, 30 for W=300mm Soho 10" enclosure

DD The First 2 digits of the depth info, 45 for D=450mm, 40 for D=400mm, 60 for D=600mm, 80 for D=800mm, 10 for D=1000mm cabinets

CC Color Code, LG for Light Grey RAL 7035, BL for Black RAL 9005

0~ Front Door Variation number, numeric character 1 to $9\,/\,0$ means no front door, standard front door defined in Lande System as option 1., Please select other variations if needed from above door selection drawing. Unless defined option 1 should be delivered

0~ Rear Door Variation number, numeric character 1 to $9\,/\,0$ means no rear door, standard rear door defined in Lande System as option 1., Please select other variations if needed from above door selection drawing. Unless defined option 1 should be delivered

0 Side Panel/Door Variation number,numeric character 1 to 9 / 0 means no side panel on product, standard side panel/door defined in Lande System as option 1. Unless defined option 1 should be delivered

www.lande.com.tr

Не питай старило, питай патило.

IIIIIIKs

Don't ask old age, ask experienced ones.

Bulgarian Proverb

Protector Or tector

nage

Width=600mm Depth=1000mm

Standard Heights:

7 different U heights:

22U, 26U, 32U, 36U, 39U, 42U, 45U

Standards, and Compliances:



ISO 9001:2008 Quality Management System

EN 61587 -1:2012 Mechanical Structures for Electronic Equipment

IEC 297-1, 19" mounting IEC 297-2 Overall cabinet dimentions



CE conform to EN 60950-1:2006 Information Technology Equipment – Safety – Part-1-General Requirements



Environment Friendly; *Environmental awareness *RoHS compliancy *% 100 Recyclable Material

Load Capacity: 600 kgs.





RAL 7035 Light Grey

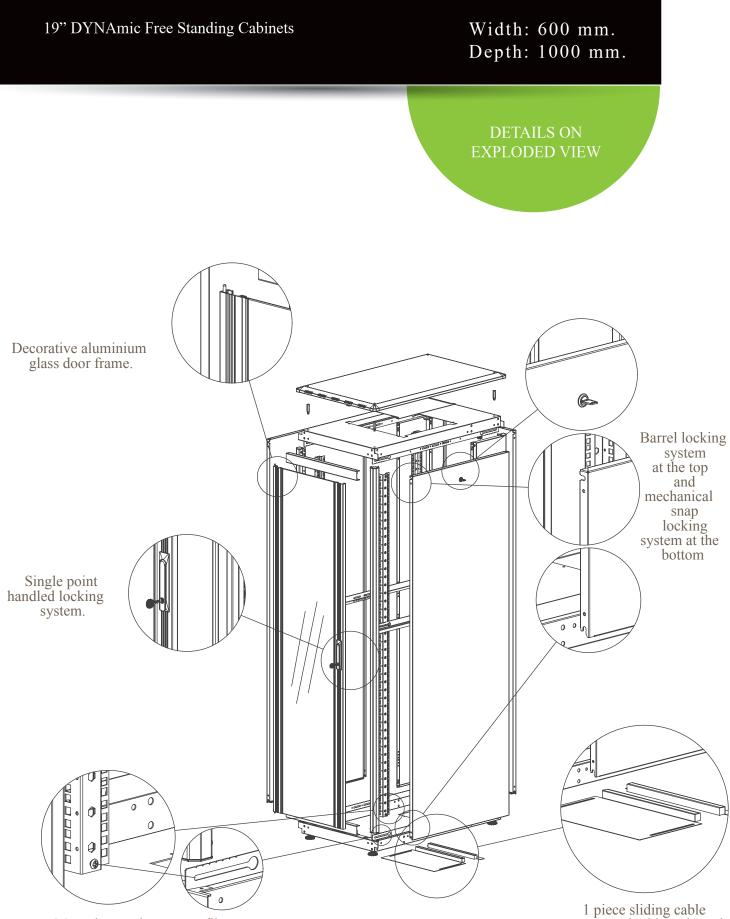
DYNAmic series Networking Enclosures, with 19" w:600mm and d:1000mm physical sizes, with max internal usable depth and 7 different height, gives a wide



selection chart for users.

With perforated pattern front and rear door choice would give possibility of usage in private / low density server and storage applications with efficient cost scheme in infrastructure application.

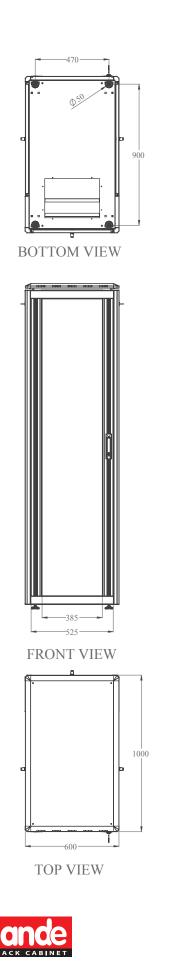
*** Please see door options at the end of each product size.



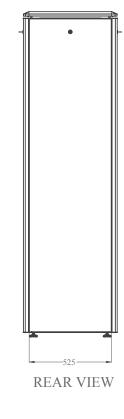
Mounting equipment profile, easy adjustment and remove.

1 piece sliding cable entry panel with gasketted edges at the bottom.For mass cable entry opening w35mmxd135mm

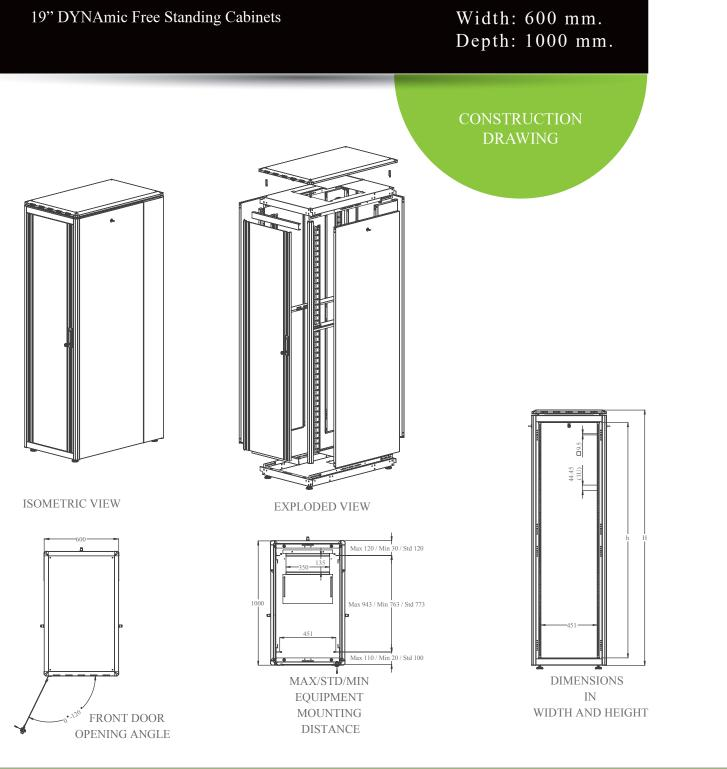








CONSTRUCTION DRAWING



| | DYNAmic Series Free Standing 19" Cabinets W=600mm D=1000mm | | | | | | | | | | | | | | | |
|----------------------------|--|------------------|-------------|---------|---|---------------------|-----------------------|---------------------|---|-------------------|-----------------------------------|---------------------------------------|--------------------------------|-------------------|-----------------------------------|--------------------|
| ROOT Product Number *** | Product Description | Size WXDXH mm | h size in U | h in mm | *H mm, overall without feet and/or castor | Width Overall mm | Width Rail to Rail | Depth Overall mm | **Depth Shipping Conf. Rail to Rail mm | QTY IN PACKAGE | PACKING DIMENTIONS WXDXH mm | Standard NET Weight of product kgs | Gross Weight of Product kgs | QTY IN PALETTE | PALETTE DIMENTIONS WXDXH mm | Palette Weight kgs |
| LN-FS22U6010-CC-111 | 22U 19" Free Standing Cabinet W=600mm D=1000mm | 600x1000x1164 | 22U | 978 | 1164 | 600 | 19" | 1000 | 770 | 1 | 680x1080x1305 | 135,8 | 142 | 2 | 680x1080x2608 | 158 |
| LN-FS26U6010-CC-111 | 26U 19" Free Standing Cabinet W=600mm D=1000mm | 600x1000x1342 | 26U | 1155 | 1342 | 600 | 19" | 1000 | 770 | 1 | 680x1080x1482 | 77 | 80,5 | 1 | 680x1080x1482 | 88,5 |
| LN-FS32U6010-CC-111 | 32U 19" Free Standing Cabinet W=600mm D=1000mm | 600x1000x1609 | 32U | 1422 | 1609 | 600 | 19" | 1000 | 770 | 1 | 680x1080x1749 | 89,3 | 93,7 | 1 | 680x1080x1749 | 101,7 |
| LN-FS36U6010-CC-111 | 36U 19" Free Standing Cabinet W=600mm D=1000mm | 600x1000x1787 | 36U | 1600 | 1787 | 600 | 19" | 1000 | 770 | 1 | 680x1080x1927 | 97 | 102 | 1 | 680x1080x1927 | 110 |
| LN-FS39U6010-CC-111 | 39U 19" Free Standing Cabinet W=600mm D=1000mm | 600x1000x1920 | 39U | 1733 | 1923 | 600 | 19" | 1000 | 770 | 1 | 680x1080x2063 | 101,5 | 107 | 1 | 680x1080x2063 | 114,9 |
| LN-FS42U6010-CC-111 | 42U 19" Free Standing Cabinet W=600mm D=1000mm | 600x1000x2053 | 42U | 1867 | 2053 | 600 | 19" | 1000 | 770 | 1 | 680x1080x2193 | 107 | 112,9 | 1 | 680x1080x2193 | 120,8 |
| LN-FS45U6010-CC-111 | 45U 19" Free Standing Cabinet W=600mm D=1000mm | 600x1000x2187 | 45U | 2000 | 2187 | 600 | 19" | 1000 | 770 | 1 | 680x1080x2327 | 112 | 118,4 | 1 | 680x1080x2327 | 126,4 |

* Please add 30mm to H mm once used with Leveling Feet, add 80mm to H mm once used with castor set.

** See min and max Adjustable depth variations on drawings. ***CC= LG for Light Grey RAL 7035 & BL for Black RAL 9005 for customers to define while ordering, for "111" selection please see the door options.



Width: 600 mm. Depth: 1000 mm.



DYNAmic Free Standing Cabinet W=600mm D=1000mm All Heights FRONT DOOR Options

- 0 Without front Door
- 1 Single Openning, Flat Shape, Side Framed Glass Front Door, Single Point Handled Locking.
- 2 Single Openning, Flat Shape, Complete Framed %63 perforated, Solid Metal Front Door, Single Point Handled Locking
- Metal Front Door, Single Point Handled Locking 3 Single Openning, Flat Shape, Complete Solid Metal Front Door, Single Point Handled Locking

DYNAmic Free Standing Cabinet W=600mm D=1000mm All Heights REAR DOOR Options

- 0 Without Rear Door
- Solid Metal Panel, Snap locking and Barrel Lock, Single Point Locking
 Single Openning, Flat Shaped, Solid Metal Rear Door, Single Point Barrel Locking, Hinged, Top/bottom Cable entry, and
- Point Barrel Locking, Hinged, Top/bottom Cable entry, an Top/Bottom Metal Bracket Set 3 Single Openning, Flat Shape, Complete Framed %63
- perforated, Solid Metal Rear Door, Single Point Handled Locking, Top/Bottom Metal Bracket Set
 4 Single Openning, Flat Shape, Complete Solid Metal Rear,
- 4 Single Openning, Flat Shape, Complete Solid Metal Rear, Single Point Handled Locking, Top/Bottom Metal Bracket Set.

DYNAmic Free Standing Cabinet W=600mm D=1000mm All Heights SIDE PANEL Options

- No Side Panel On product
 Two Side Panels, left / right included in shipping configuration
- 2 One Side Panel Only on Left Side
- 3 One Side Panel Only on Right Side

LN-AA XXU WW DD CC

LN Corporate codification beginning letters mentioning Lande in Short Format as LN

AA Family Group of Enclosure; FS for Free Standing cabinets, WM for Wall Mounting Cabinets, SH for Small office Home office Range, SR for Server enclosure Range, SL for Slim series, RS for Home series wall cabinets

XX Numeric Character defining the height of enclosures, depending on model differences between 12 to 45 to be selected from price list, website or catalogue



U U Height Alfanumeric Notation, concrete (non editable- fixed character)

WW The First 2 digits of the width info, 60 for W=600mm, 80 for W=800mm, 54 for W=540mm, 30 for W=300mm Soho 10" enclosure

DD The First 2 digits of the depth info, 45 for D=450mm, 40 for D=400mm, 60 for D=600mm, 80 for D=800mm, 10 for D=1000mm cabinets

CC Color Code, LG for Light Grey RAL 7035, BL for Black RAL 9005

0~ Front Door Variation number, numeric character 1 to $9\,/\,0$ means no front door, standard front door defined in Lande System as option 1., Please select other variations if needed from above door selection drawing. Unless defined option 1 should be delivered

000

0~ Rear Door Variation number, numeric character 1 to $9\,/\,0$ means no rear door, standard rear door defined in Lande System as option 1., Please select other variations if needed from above door selection drawing. Unless defined option 1 should be delivered

0~ Side Panel/Door Variation number,numeric character 1 to 9 / 0 means no side panel on product, standard side panel/door defined in Lande System as option 1. Unless defined option 1 should be delivered

CONSTRUCTION DETAILS:

DYNAmic Series Free Standing w:800mm enclosures carry the same features of family where some additional features or advantages are offered with.

Front door is integrated with decorative aluminium extruded frames at left and right sides of the splitted glass doors, full length smoked , shatterproof, antistatic, 4,0mm thickness glass door with barrel locking on top and bottom supplied in standard configuration.

Possible to have complete framed glass doors, %63 perforated door single and double doors, or fully metal solid front doors with handled locking system.

** Please see other door variations at page 34, 40, 46.

Bottom case integrated with Wide cable entry point provides maximum versality. The rubber edged sliding mechanism on the cable entry point at bottom with w=350mmxd=250mm allows large cabling infrastructure applications. On rubber edged sliding mechanism max cable entry opening is w=350xd=150mm. After inserting the cables, the rubber edged mechanism holds and fixes the cables in parallel preventing the cabinet from dust entry. Additionally w:800mm segment has 80x300mm brushed cable entry points 2 pieces at bottom and 2 pieces on top case and roof for mass cable entry needs.

For some more cabling needs there are also brushed cable entry possibility on top and bottom of the rear door.

** Please see additional cable entry possibility in door variations at page 34, 40, 46.

All W=800mm model cabinets are subject to selection of Vertical cable manager, wiremesh structure with highly Decorative Aluminium extruded front panel with snap lockers.

The Decorative Aluminium extruded front panel of vertical cable manager is splitted in to 2 parts, up and down parts higher than 36U size, so;


Possible to open the needed front panel only while maintenance, replacement, definition or labeling of the needed cable. 32U and less heights have one single piece front cover plate on the cable manager.

** Possible to open the front panel left to right or right to left.











19" DYNAmic Free Standing Additional Features at W I D T H : 8 0 0 m m . S E G M E N T

DYNAmic series Networking Enclosures, with 19" w:800mm physical sizes with max cable housing possibility and wide selection of depth and height.

All W=800mm model cabinets are constructionally proper for the Vertical Cable Management systems. The Lande 800 wide segment designed with highly efficient and customer friendly vertical wire mesh cable management channel with Decorative Aluminium extruded snap locking front cover panel. The Decorative Aluminium extruded front panel of vertical cable manager is splitted in to 2 parts, up and down parts for higher than 36U size, so;

Possible to open the needed front panel only while maintenance, replacement, definition or labeling of the needed cable. 32U and less heights has one single piece front cover plate have on the cable manager.

** possible to open the front panel of vertical cable manager left to right or right to left



DYNAmic Series w:800mm Segment product range with Vertical Cable manager provides visually a clean and technically professional cabling work, where the main cable bundles are housed and hidden in the vertical cable manager trunks. Once needed to reach the specified cable is easier. Additional Vertical Cable Tray w:100mm can be housed at back side where the main cable bundless run through. Extensibility feature of cable trays by using 2 pcs for 200mm wide, 3 pcs for 300mm wide cable tray system could be managed.



Width=800mm Depth=600mm

Standard Heights

7 different U heights:

22U, 26U, 32U, 36U, 39U, 42U, 45U

Standards, and Compliances:



ISO 9001:2008 Quality Management System

EN 61587 -1:2012 Mechanical Structures for Electronic Equipment

IEC 297-1, 19" mounting IEC 297-2 Overall cabinet dimentions



CE conform to EN 60950-1:2006 Information Technology Equipment – Safety – Part-1-General Requirements



Environment Friendly; *Environmental awareness *RoHS compliancy *% 100 Recyclable Material

DYNAmic series Networking Enclosures, with 19" w:800mm and d:600mm physical sizes, with max internal usable depth, and 7 different height, gives a wide selection chart for users.

All W=800mm model cabinets are constructionally proper for the Vertical Cable Management systems. The Lande 800 wide segment designed with highly



efficient and customer friendly vertical wire mesh cable management channel with Decorative Aluminium extruded snap locking front cover panel.

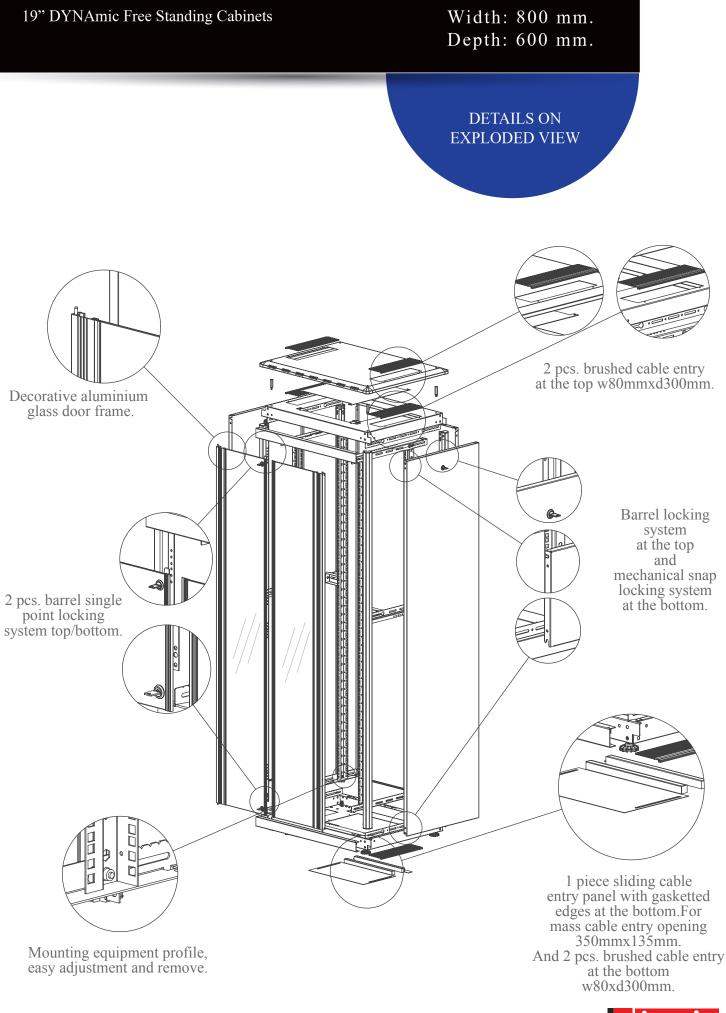
The Decorative Aluminium extruded front panel of vertical cable manager is splitted in to 2 parts, up and down parts, so

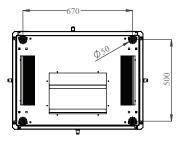
Possible to open the needed front panel only while maintenance, replacement, definition or labeling of the needed cable.

*** Please see door options at the end of each product size.

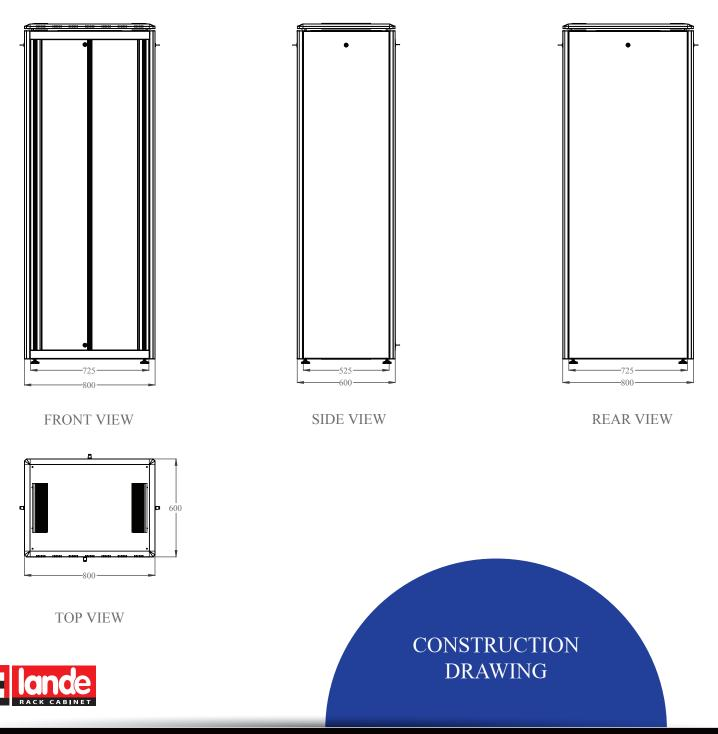









BOTTOM VIEW





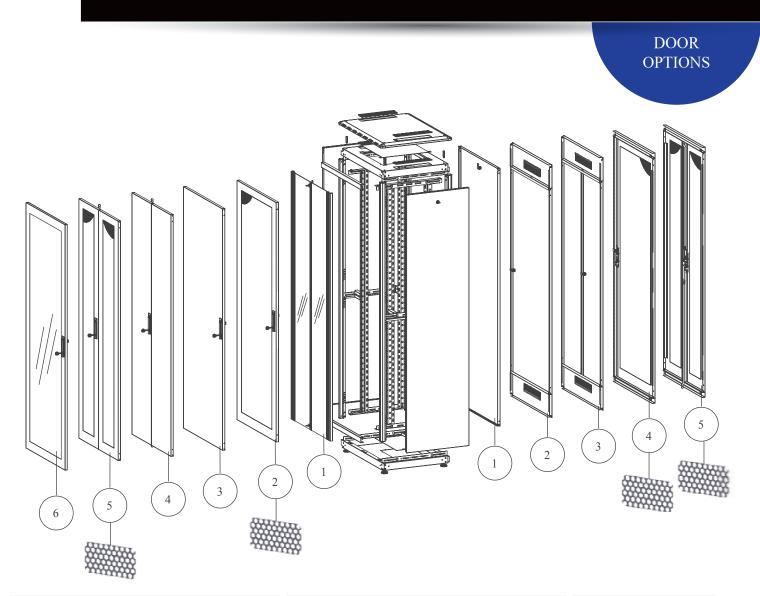
| ROOT Product Number *** | Product Description | Size WXDXI mm | h size in U | h in mm | *H mm, over without feet a castor | Width Overal mm | Width Rail to Rail | Depth Overal mm | **Depth Ship Conf. Rail to | QTY IN PACKAGE | PACKING DIMENTION WXDXH mm | Standard NE Weight of pro | Gross Weight Product kgs | QTY IN PALETTE | PALETTE DIMENTION WXDXH mm | Palette Weigh |
|----------------------------|---|------------------|-------------|---------|---|--------------------|-----------------------|--------------------|-------------------------------|-------------------|----------------------------------|------------------------------|-----------------------------|-------------------|----------------------------------|---------------|
| LN-FS22U8060-CC-111 | 22U 19" Free Standing Cabinet W=800mm D=600mm | 800x600x1164 | 22U | 978 | 1164 | 800 | 19" | 600 | 370 | 1 | 880x680x1305 | 56,5 | 65 | 2 | 880x680x2608 | 130 |
| LN-FS26U8060-CC-111 | 26U 19" Free Standing Cabinet W=800mm D=600mm | 800x600x1342 | 26U | 1155 | 1342 | 800 | 19" | 600 | 370 | 1 | 880x680x1482 | 61,7 | 71 | 1 | 880x680x1482 | 73 |
| LN-FS32U8060-CC-111 | 32U 19" Free Standing Cabinet W=800mm D=600mm | 800x600x1609 | 32U | 1422 | 1609 | 800 | 19" | 600 | 370 | 1 | 880x680x1749 | 71,4 | 81 | 1 | 880x680x1749 | 83,2 |
| LN-FS36U8060-CC-111 | 36U 19" Free Standing Cabinet W=800mm D=600mm | 800x600x1787 | 36U | 1600 | 1787 | 800 | 19" | 600 | 370 | 1 | 880x680x1927 | 77,5 | 88 | 1 | 880x680x1927 | 89,9 |
| LN-FS39U8060-CC-111 | 39U 19" Free Standing Cabinet W=800mm D=600mm | 800x600x1920 | 39U | 1733 | 1923 | 800 | 19" | 600 | 370 | 1 | 880x680x2063 | 81,4 | 92 | 1 | 880x680x2063 | 94 |
| LN-FS42U8060-CC-111 | 42U 19" Free Standing Cabinet W=800mm D=600mm | 800x600x2053 | 42U | 1867 | 2053 | 800 | 19" | 600 | 370 | 1 | 880x680x2193 | 85,6 | 96,7 | 1 | 880x680x2193 | 98,7 |
| LN-FS45U8060-CC-111 | 45U 19" Free Standing Cabinet W=800mm D=600mm | 800x600x2187 | 45U | 2000 | 2187 | 800 | 19" | 600 | 370 | 1 | 880x680x2327 | 89,8 | 101,3 | 1 | 880x680x2327 | 103 |

* Please add 30mm to H mm once used with Leveling Feet, add 80mm to H mm once used with castor set.

** See min and max Adjustable depth variations on drawings.

***CC= LG for Light Grey RAL 7035 & BL for Black RAL 9005 for customers to define while ordering, for "111" selection please see the door options.





DYNAmic Free Standing Cabinet W=800mm D=600mm All Heights FRONT DOOR Options

- 0 Without front Door
- Double Openning, Flat Shape, Side Framed Glass Front Door, Single Point Barrel Locking TOP/BOTTOM
 Single Openning, Flat Shape, Complete Framed %63 perforated. Soli
- 2 Single Openning, Flat Shape, Complete Framed %63 perforated, Solid Metal Front Door, Single Point Handled Locking
- 3 Single Openning, Flat Shape, Complete Solid Metal Front Door, Single Point Handled Locking
- 4 Double Openning, Flat Shape, Complete Solid Metal Front Door, 3 Point Handled Locking
- 5 Double Openning, Flat Shape, Complete Framed %63 perforated, Solid Metal Front Door, 3 Point Handled Locking
- 6 Single Openning, Flat Shape, Complete Framed Glass Front Door, Single Point Handled Locking

DYNAmic Free Standing Cabinet W=800mm D=600mm All Heights REAR DOOR Options

0 Without Rear Door

> CC

- Solid Metal Panel, Snap locking and Barrel Lock, Single Point Locking
 Single Openning, Flat Shaped, Solid Metal Rear Door, Single Point Barrel Locking, Hinged, Top/bottom Cable entry, and Top/Bottom Metal Bracket Set
- 3 Double Openning, Flat Shaped, Solid Metal Rear Door, Single Point Barrel Locking, Hinged, Top/bottom Cable entry, and Top/Bottom Metal Bracket Set
- 4 Single Openning, Flat Shape, Complete Framed %63 perforated, Solid Metal Rear Door, Single Point Handled Locking, Top/Bottom Metal Bracket Set.
- 5 Double Openning, Flat Shape, Complete Framed %63 perforated, Solid Metal Rear Door, 3 Point Handled Locking, Top/Bottom Metal Bracket Set.

DYNAmic Free Standing Cabinet W=800mm D=600mm All Heights SIDE PANEL Options

- No Side Panel On product
 Two Side Panels, left / right included in shipping configuration
- 2 One Side Panel Only on Left Side
- 3 One Side Panel Only on Right Side

LN-AA XXU WW DD

LN Corporate codification beginning letters mentioning Lande in Short Format as LN

AA Family Group of Enclosure; FS for Free Standing cabinets, WM for Wall Mounting Cabinets, SH for Small office Home office Range, SR for Server enclosure Range, SL for Slim series, RS for Home series wall cabinets

XX Numeric Character defining the height of enclosures, depending on model differences between 12 to 45 to be selected from price list, website or catalogue



U U Height Alfanumeric Notation, concrete (non editable- fixed character)

WW The First 2 digits of the width info, 60 for W=600mm, 80 for W=800mm, 54 for W=540mm, 30 for W=300mm Soho 10" enclosure

DD The First 2 digits of the depth info, 45 for D=450mm, 40 for D=400mm, 60 for D=600mm, 80 for D=800mm, 10 for D=1000mm cabinets

CC Color Code, LG for Light Grey RAL 7035, BL for Black RAL 9005 0~ Front Door Variation number, numeric character 1 to $9\,/\,0$ means no front door, standard front door defined in Lande System as option 1., Please select other variations if needed from above door selection drawing. Unless defined option 1 should be delivered

000

0~ Rear Door Variation number, numeric character 1 to $9\,/\,0$ means no rear door, standard rear door defined in Lande System as option 1., Please select other variations if needed from above door selection drawing. Unless defined option 1 should be delivered

0~ Side Panel/Door Variation number,numeric character 1 to 9 / 0 means no side panel on product, standard side panel/door defined in Lande System as option 1. Unless defined option 1 should be delivered

Load Capacity: 600 kgs.

Width=800mm Depth=800mm

7 different U heights:

22U, 26U, 32U, 36U, 39U, 42U, 45U



ISO 9001:2008 Quality Management System

EN 61587 -1:2012 Mechanical Structures for Electronic Equipment

IEC 297-1, 19" mounting IEC 297-2 Overall cabinet dimentions



CE conform to EN 60950-1:2006 Information Technology Equipment – Safety – Pa Equipment - Safety - Part-1-General Requirements



DYNAmic series Networking

and d:800mm physical sizes,

and 7 different height, gives a

wide selection chart for users.

All W=800mm model cabinets

are constructionally proper for the Vertical Cable Management

systems. The Lande 800 wide

segment designed with highly efficient and customer friendly

vertical wire mesh cable

Environment Friendly; *Environmental awareness *RoHS compliancy *% 100 Recyclable Material

Enclosures, with 19" w:800mm channel with Decorative Aluminium with max internal usable depth, extruded snap locking front cover panel.

management

The Decorative Aluminium extruded front panel of vertical cable manager is splitted in to 2 parts, up and down parts for higher than 36U sizes, so; Possible to open the needed front panel only while maintenance, replacement, definition or labeling of the needed cable. 32U and less heights has one single piece front cover plate on the cable manager.

*** Please see door options at the end of each product size.

Standard Colors:

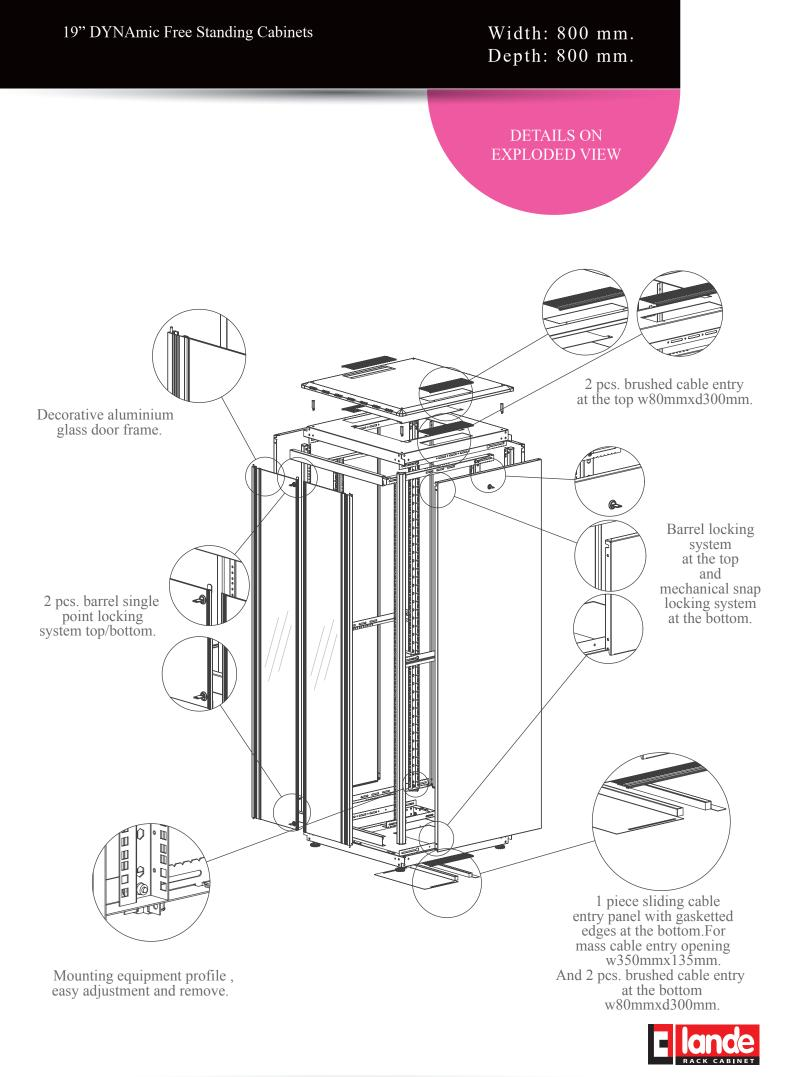


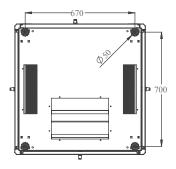


RAL 9005 Black

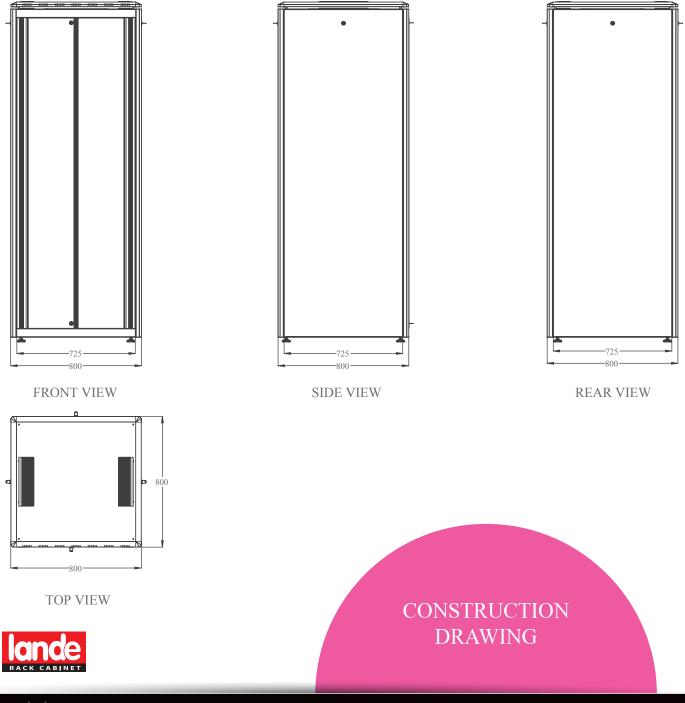
RAL 7035 Light Grey

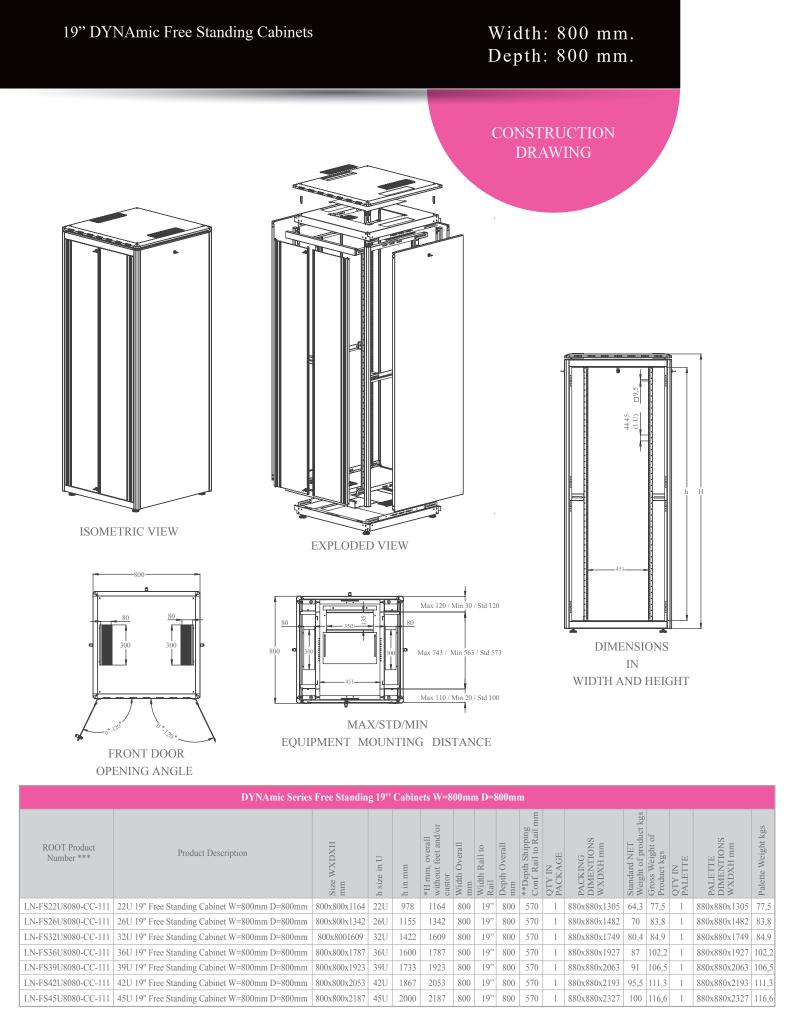






BOTTOM VIEW





* Please add 30mm to H mm once used with Leveling Feet, add 80mm to H mm once used with castor set.

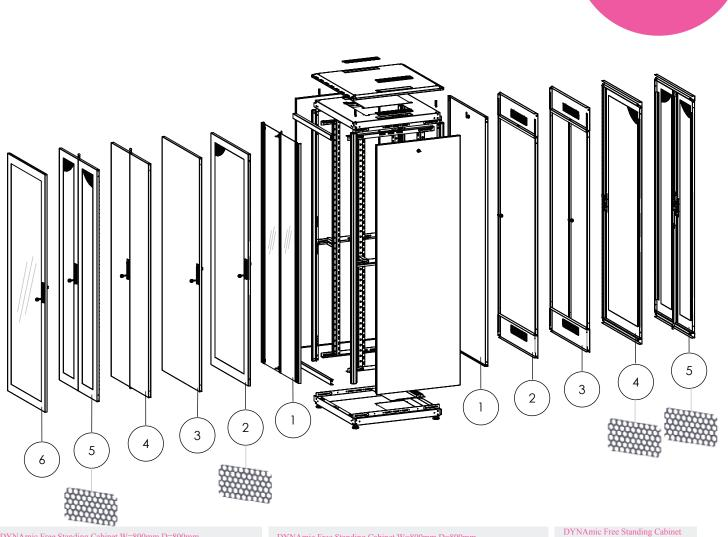
** See min and max Adjustable depth variations on drawings.

***CC= LG for Light Grey RAL 7035 & BL for Black RAL 9005 for customers to define while ordering, for "111" selection please see the door options.



Width: 800 mm. Depth: 800 mm.

DOOR OPTIONS



DYNAmic Free Standing Cabinet W=800mm D=800mm All Heights FRONT DOOR Options

- 0 Without front Door
- Double Openning, Flat Shape, Side Framed Glass Front Door, Single Point Barrel Locking TOP/BOTTOM
 Single Openning Flat Shape, Complete Depend 9/(2) performed 8-15
- Single Openning, Flat Shape, Complete Framed %63 perforated, Solid Metal Front Door, Single Point Handled Locking
 Single Openning, Flat Shape, Complete Solid Metal Front Door,
- Single Openning, Flat Snape, Complete Solid Metal Front Door Single Point Handled Locking
- 4 Double Openning, Flat Shape, Complete Solid Metal Front Door, 3 Point Handled Locking
- 5 Double Openning, Flat Shape, Complete Framed %63 perforated, Solid Metal Front Door, 3 Point Handled Locking
- 6 Single Openning, Flat Shape, Complete Framed Glass Front Door, Single Point Handled Locking

DYNAmic Free Standing Cabinet W=800mm D=800mm All Heights REAR DOOR Options

0 Without Rear Door

> CC

- Solid Metal Panel, Snap locking and Barrel Lock, Single Point Locking
 Single Openning, Flat Shaped, Solid Metal Rear Door, Single Point Barrel Locking, Hinged, Top/bottom Cable entry, and Top/Bottom Metal Bracket Set
- 3 Double Openning, Flat Shaped, Solid Metal Rear Door, Single Point Barrel Locking, Hinged, Top/bottom Cable entry, and Top/Bottom Metal Bracket Set
- 4 Single Openning, Flat Shape, Complete Framed %63 perforated, Solid Metal Rear Door, Single Point Handled Locking, Top/Bottom Metal Bracket Set
- 5 Double Openning, Flat Shape, Complete Framed %63 perforated, Solid Metal Rear Door, 3 Point Handled Locking, Top/Bottom Metal Bracket Set

W=800mm D=800mm All Heights SIDE PANEL Options

- No Side Panel On product
 Two Side Panels, left / right included in shipping configuration
- 2 One Side Panel Only on Left Side
- 3 One Side Panel Only on Right Side

LN-AA XXU WW DD

LN Corporate codification beginning letters mentioning Lande in Short Format as LN

AA Family Group of Enclosure; FS for Free Standing cabinets, WM for Wall Mounting Cabinets, SH for Small office Home office Range, SR for Server enclosure Range, SL for Slim series, RS for Home series wall cabinets

XX Numeric Character defining the height of enclosures, depending on model differences between 12 to 45 to be selected from price list, website or catalogue



U U Height Alfanumeric Notation, concrete (non editable- fixed character)

WW The First 2 digits of the width info, 60 for W=600mm, 80 for W=800mm, 54 for W=540mm, 30 for W=300mm Soho 10" enclosure

DD The First 2 digits of the depth info, 45 for D=450mm, 40 for D=400mm, 60 for D=600mm, 80 for D=800mm, 10 for D=1000mm cabinets

CC Color Code, LG for Light Grey RAL 7035, BL for Black RAL 9005

0~ Front Door Variation number, numeric character 1 to $9\,/\,0$ means no front door, standard front door defined in Lande System as option 1., Please select other variations if needed from above door selection drawing. Unless defined option 1 should be delivered

000

0 Rear Door Variation number, numeric character 1 to 9/0 means no rear door, standard rear door defined in Lande System as option 1., Please select other variations if needed from above door selection drawing. Unless defined option 1 should be delivered

0~ Side Panel/Door Variation number,numeric character 1 to 9 / 0 means no side panel on product, standard side panel/door defined in Lande System as option 1. Unless defined option 1 should be delivered

Power, Gives You Confidence

Better? We have not made it yet...

Η ΜΕΝ ΕΜΠΕΙΡΙΑ ΤΕΧΝΗΝ ΕΠΟΙΗΣΕΝ, Η Δ' ΑΠΕΙΡΙΑ ΤΥΧΗΝ

ΑΡΙΣΤΟΤΕΛΗΣ

Experience Created The Art, But Inexperience Created The Luck

Aristoteles



Load Capacity: 600 kgs.

+

Width=800mm Depth=1000mm

Standard Heights

2 different U heights:

42U, 45U

Standards, and Compliances:



ISO 9001:2008 Quality Management System

EN 61587 -1:2012 Mechanical Structures for Electronic Equipment

IEC 297-1, 19" mounting IEC 297-2 Overall cabinet dimentions



CE conform to EN 60950-1:2006 Information Technology Equipment – Safety – Part-1-General Requirements



Environment Friendly; *Environmental awareness *RoHS compliancy *% 100 Recyclable Material

DYNAmic series Networking Enclosures, with 19" w:800mm and d:1000mm physical sizes, with max internal usable depth, and 2 different heights.

All W=800mm model cabinets are constructionally proper for the Vertical Cable Management systems. The Lande 800 wide segment designed with highly efficient and customer friendly vertical wire mesh cable



management channel with Decorative Aluminium extruded snap locking front cover panel.

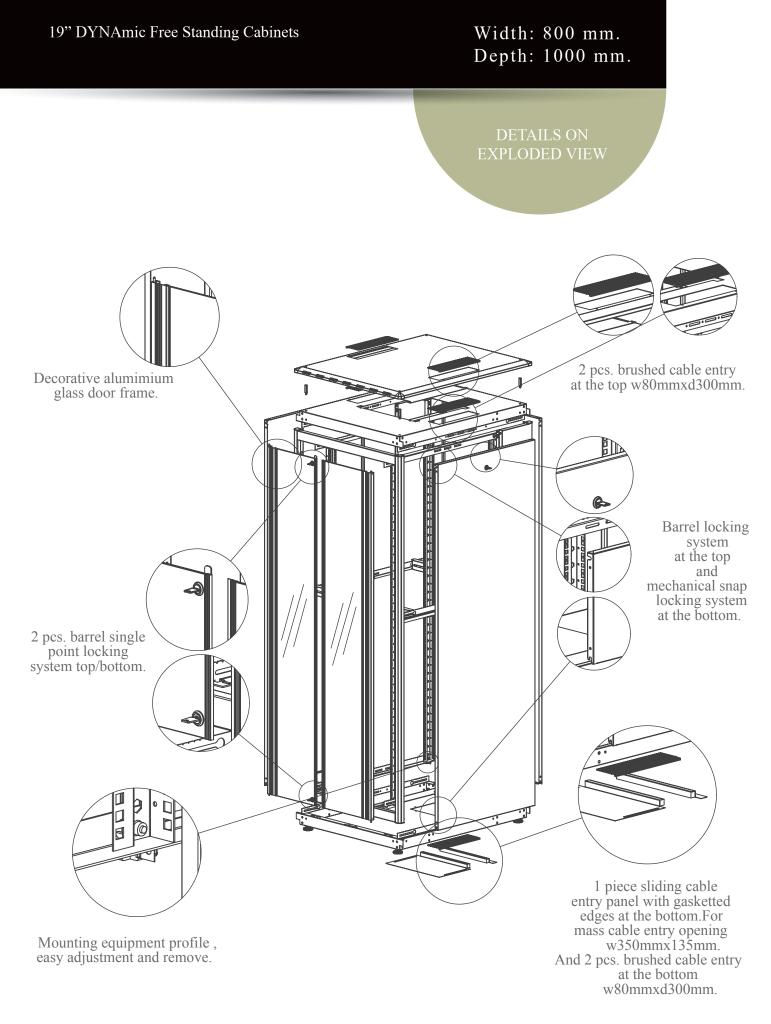
The Decorative Aluminium extruded front panel of vertical cable manager is splitted in to 2 parts, up and down parts for higher than 36U sizes, so; Possible to open the needed front panel only while maintenance, replacement, definition or labeling of the needed cable. 32U and less heights has one single piece front cover plate on the cable manager.

*** Please see door options at the end of each product size.

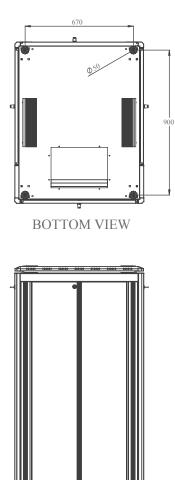
RAL 9005 Black


Standard Colors:

RAL 7035 Light Grey

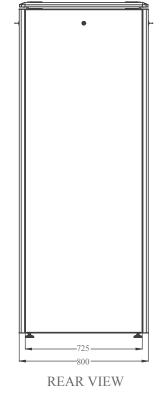






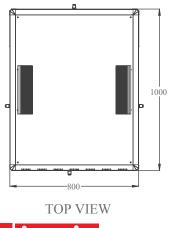


•



FRONT VIEW

-725



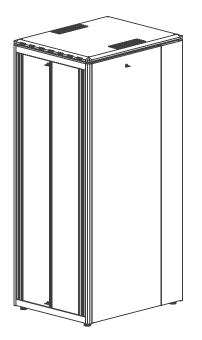


CONSTRUCTION DRAWING

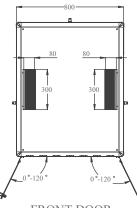


Width: 800 mm. Depth: 1000 mm.

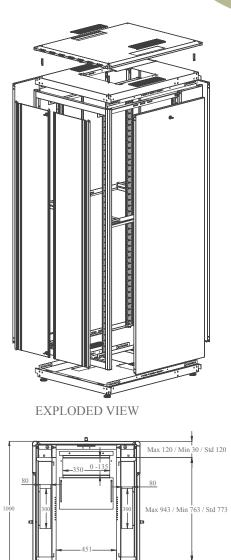
CONSTRUCTION DRAWING

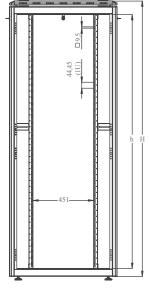


ISOMETRIC VIEW



FRONT DOOR OPENING ANGLE





DIMENSIONS IN WIDTH AND HEIGHT

MAX/STD/MIN EQUIPMENT MOUNTING DISTANCE

Max 110 / Min

20 / Std 100

| | DYNAmic Series Free Standing 19" Cabinets W=800mm D=1000mm | | | | | | | | | | | | | | | |
|----------------------------|--|------------------|-------------|---------|---|---------------------|-----------------------|---------------------|---|-------------------|-----------------------------------|---------------------------------------|--------------------------------|-------------------|-----------------------------------|--------------------|
| ROOT Product Number *** | Product Description | Size WXDXH mm | h size in U | h in mm | *H mm, overall without feet and/or castor | Width Overall mm | Width Rail to Rail | Depth Overall mm | **Depth Shipping Conf. Rail to Rail mm | QTY IN PACKAGE | PACKING DIMENTIONS WXDXH mm | Standard NET Weight of product kgs | Gross Weight of Product kgs | QTY IN PALETTE | PALETTE DIMENTIONS WXDXH mm | Palette Weight kgs |
| LN-FS42U8010-CC-111 | 42U 19" Free Standing Cabinet W=800mm D=1000mm | 800x1000x2053 | 42U | 1867 | 2053 | 800 | 19" | 800 | 770 | 1 | 880x1080x2193 | 118 | 136,7 | 1 | 880x1080x2193 | 136,7 |
| LN-FS45U8010-CC-111 | 45U 19" Free Standing Cabinet W=800mm D=1000mm | 800x1000x2187 | 45U | 2000 | 2187 | 800 | 19" | 800 | 770 | 1 | 880x1080x2194 | 123,5 | 142,7 | 1 | 880x1080x2194 | 142,7 |

 \ast Please add 30mm to H mm once used with Leveling Feet, add 80mm to H mm once used with castor set.

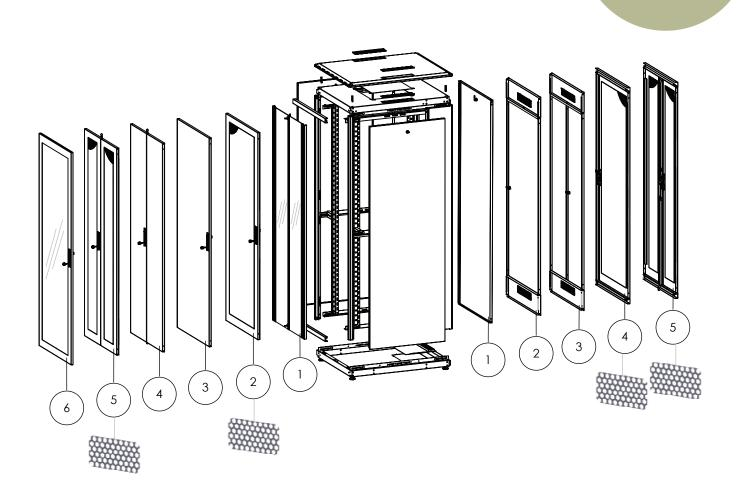
** See min and max Adjustable depth variations on drawings.

***CC= LG for Light Grey RAL 7035 & BL for Black RAL 9005 for customers to define while ordering, for "111" selection please see the door options.



Width: 800 mm. Depth: 1000 mm.

DOOR OPTIONS



DYNAmic Free Standing Cabinet W=800mm D=1000mm All Heights FRONT DOOR Options

- 0 Without front Door
- Double Openning, Flat Shape, Side Framed Glass Front Door, Single Point Barrel Locking TOP/BOTTOM
 Single Openning, Flat Shape, Complete Framed %63 perforated. Soli
- 2 Single Openning, Flat Shape, Complete Framed %63 perforated, Solid Metal Front Door, Single Point Handled Locking
- 3 Single Openning, Flat Shape, Complete Solid Metal Front Door, Single Point Handled Locking
- 4 Double Openning, Flat Shape, Complete Solid Metal Front Door, 3 Point Handled Locking
- 5 Double Openning, Flat Shape, Complete Framed %63 perforated, Solid Metal Front Door, 3 Point Handled Locking
- 6 Single Openning, Flat Shape, Complete Framed Glass Front Door, Single Point Handled Locking

DYNAmic Free Standing Cabinet W=800mm D=1000mm All Heights REAR DOOR Options

0 Without Rear Door

 \rightarrow CC

- Solid Metal Panel, Snap locking and Barrel Lock, Single Point Locking
 Single Openning, Flat Shaped, Solid Metal Rear Door, Single Point Barrel Locking, Hinged, Top/bottom Cable entry, and Top/Bottom Metal Bracket Set
- 3 Double Openning, Flat Shaped, Solid Metal Rear Door, Single Point Barrel Locking, Hinged, Top/bottom Cable entry, and Top/Bottom Metal Bracket Set
- 4 Single Openning, Flat Shape, Complete Framed %63 perforated, Solid Metal Rear Door, Single Point Handled Locking, Top/Bottom Metal Bracket Set
- 5 Double Openning, Flat Shape, Complete Framed %63 perforated, Solid Metal Rear Door, 3 Point Handled Locking, Top/Bottom Metal Bracket Set

DYNAmic Free Standing Cabinet W=800mm D=1000mm All Heights SIDE PANEL Options

- No Side Panel On product
 Two Side Panels, left / right included in shipping configuration
- 2 One Side Panel Only on Left Side
- 3 One Side Panel Only on Right Side

LN-AA XXU WW DD

LN Corporate codification beginning letters mentioning Lande in Short Format as LN

AA Family Group of Enclosure; FS for Free Standing cabinets, WM for Wall Mounting Cabinets, SH for Small office Home office Range, SR for Server enclosure Range, SL for Slim series, RS for Home series wall cabinets

XX Numeric Character defining the height of enclosures, depending on model differences between 12 to 45 to be selected from price list, website or catalogue



U U Height Alfanumeric Notation, concrete (non editable- fixed character)

WW The First 2 digits of the width info, 60 for W=600mm, 80 for W=800mm, 54 for W=540mm, 30 for W=300mm Soho 10" enclosure

DD The First 2 digits of the depth info, 45 for D=450mm, 40 for D=400mm, 60 for D=600mm, 80 for D=800mm, 10 for D=1000mm cabinets

CC Color Code, LG for Light Grey RAL 7035, BL for Black RAL 9005

0~ Front Door Variation number, numeric character 1 to 9/0 means no front door, standard front door defined in Lande System as option 1., Please select other variations if needed from above door selection drawing. Unless defined option 1 should be delivered

0 Rear Door Variation number, numeric character 1 to 9/0 means no rear door, standard rear door defined in Lande System as option 1., Please select other variations if needed from above door selection drawing. Unless defined option 1 should be delivered

0~ Side Panel/Door Variation number,numeric character 1 to 9 / 0 means no side panel on product, standard side panel/door defined in Lande System as option 1. Unless defined option 1 should be delivered

19" DYNAmic Free Standing Cabinets Frequent Used Accessorry Selection Chart



| Frequent Used Accesorries DYNAmic Series Free Standing Cabinets Sizes w:width mm d:depth mm | | | | | | | | | | | |
|---|------------------------|------------------------|------------------------|------------------------|------------------------|------------------------|--|--|--|--|--|
| | w:600xd:600 | w:600xd:800 | w:600xd:1000 | w:800xd:600 | w:800xd:800 | w:800xd:1000 | | | | | |
| Fixed Shelves compatible with only Lande cabinet | LN-RAF-SBT-D600-CC | LN-RAF-SBT-D800-CC | LN-RAF-SBT-D100-CC | LN-RAF-SBT-D600-CC | LN-RAF-SBT-D800-CC | LN-RAF-SBT-D100-CC | | | | | |
| Fixed Shelves Universal Mutivendor | LN-RAF-SBT-D600-CC-UNV | LN-RAF-SBT-D800-CC-UNV | LN-RAF-SBT-D100-CC-UNV | LN-RAF-SBT-D600-CC-UNV | LN-RAF-SBT-D800-CC-UNV | LN-RAF-SBT-D100-CC-UNV | | | | | |
| Heavy Duty Fixed Shelves | - | - | LN-RAF-SBA-D100-CC | - | - | LN-RAF-SBA-D100-CC | | | | | |

**CC is color code: please insert BL for Black and LG for Light Grey on the part numbers while creating order



| Frequent Used Accesorries DYNAmic Series Free Standing Cabinets Sizes w:width mm d:depth mm | | | | | | | | | | | |
|---|--------------------|--------------------|--------------------|--------------------|--------------------|--------------------|--|--|--|--|--|
| | w:600xd:600 | w:600xd:800 | w:600xd:1000 | w:800xd:600 | w:800xd:800 | w:800xd:1000 | | | | | |
| Sliding Shelves | LN-RAF-HRK-D600-CC | LN-RAF-HRK-D800-CC | - | LN-RAF-HRK-D600-CC | LN-RAF-HRK-D800-CC | - | | | | | |
| Heavy Duty Sliding Shelves | - | - | LN-RAF-HRA-D100-CC | - | - | LN-RAF-HRA-D100-CC | | | | | |

**CC is color code: please insert BL for Black and LG for Light Grey on the part numbers while creating order



Frequent Used Accesorries DYNAmic Series Free Standing Cabinets Sizes w:width mm d:depth mm w:600xd:600 w:600xd:800 w:600xd:1000 w:800xd:600 w:800xd:800 w:800xd:1000 LN-FAN-ONF-2FFS-CC LN-FAN-ONF-2FFS-CC 2 fan Units on/off switched LN-FAN-ONF-2FFS-CC LN-FAN-ONF-2FFS-CC LN-FAN-ONF-2FFS-CC LN-FAN-ONF-2FFS-CC 2 fan Units with Thermostatic control Unit LN-FAN-THM-2FFS-CC LN-FAN-THM-2FFS-CC LN-FAN-THM-2FFS-CC LN-FAN-THM-2FFS-CC LN-FAN-THM-2FFS-CC LN-FAN-THM-2FFS-CC LN-FAN-ONF-4FFS-CC LN-FAN-ONF-4FFS-CC 4 fan Units on/off switched LN-FAN-ONF-4FFS-CC LN-FAN-ONF-4FFS-CC LN-FAN-ONF-4FFS-CC LN-FAN-ONF-4FFS-CC 4 fan Units with Thermostatic control Unit LN-FAN-THM-4FFS-CC LN-FAN-THM-4FFS-CC LN-FAN-THM-4FFS-CC LN-FAN-THM-4FFS-CC LN-FAN-THM-4FFS-CC LN-FAN-THM-4FFS-CC Horizontal Cable Management Panel 19" 1U 5 rings LN-KDG-YKD-1UKN-CC LN-KDG-YKD-1UKN-CC LN-KDG-YKD-1UKN-CC LN-KDG-YKD-1UKN-CC LN-KDG-YKD-1UKN-CC LN-KDG-YKD-1UKN-CC

**CC is color code: please insert BL for Black and LG for Light Grey on the part numbers while creating order



19" DYNAmic Free Standing Cabinets Frequent Used Accessorry Selection Chart



Frequent Used Accesorries DYNAmic Series Free Standing Cabinets Sizes w:width mm d:depth mm

| | w:600xd:600 | w:600xd:800 | w:600xd:1000 | w:800xd:600 | w:800xd:800 | w:800xd:1000 |
|------------------------|-------------|-------------|--------------|--------------------|--------------------|--------------------|
| Vertical Cable Manager | - | - | - | LN-KDG-ORG-xxUD-CC | LN-KDG-ORG-xxUD-CC | LN-KDG-ORG-xxUD-CC |

** CC= Color Code, LG Light Grey RAL 7035, BL Black RAL 9005, customers to define while ordering. This mark defines the color of cabinets, accordingly for Light Grey cabinet RAL 7016 Anthracite Grey Panel on vertical cable manager, and for Black Cabinet RAL 9005 Black Panel on vertical cable manager will be delivered. ***XX is the U height of Vertical cable manager, according to selected height of cabinet, please define U height while creating order.



| Frequent Used Accesorries DYNAmic Series Free Standing Cabinets Sizes w:width mm d:depth mm | | | | | | | | | | | | |
|---|--------------------|--------------------|--------------------|--------------------|--------------------|--------------------|--|--|--|--|--|--|
| | w:600xd:600 | w:600xd:800 | w:600xd:1000 | w:800xd:600 | w:800xd:800 | w:800xd:1000 | | | | | | |
| Caster Group 2 w/breakes 2 wo/breakes | LN-ZMN-TKR-5525-XX | LN-ZMN-TKR-5525-XX | LN-ZMN-TKR-5525-XX | LN-ZMN-TKR-5525-XX | LN-ZMN-TKR-5525-XX | LN-ZMN-TKR-5525-XX | | | | | | |



| Frequent Used Accesorries DYNAmic Series Free Standing Cabinets Sizes w:width mm d:depth mm | | | | | | | | | | | | |
|---|--------------------|--------------------|--------------------|--------------------|--------------------|--------------------|--|--|--|--|--|--|
| | w:600xd:600 | w:600xd:800 | w:600xd:1000 | w:800xd:600 | w:800xd:800 | w:800xd:1000 | | | | | | |
| PDU 6 way Schuko with 1x16A cct breaker | LN-PRZ-SGT-1U6P-SC | LN-PRZ-SGT-1U6P-SC | LN-PRZ-SGT-1U6P-SC | LN-PRZ-SGT-1U6P-SC | LN-PRZ-SGT-1U6P-SC | LN-PRZ-SGT-1U6P-SC | | | | | | |



| Freque | nt Used Accesorries I | OYNAmic Series Free | Standing Cabinets S | izes w:width mm d:d | epth mm | |
|---|-----------------------|---------------------|---------------------|---------------------|--------------------|--------------------|
| | w:600xd:600 | w:600xd:800 | w:600xd:1000 | w:800xd:600 | w:800xd:800 | w:800xd:1000 |
| Mounting Hardware, Fixing M6 Cage nut set of 20 | LN-DGR-KFS-M620-XX | LN-DGR-KFS-M620-XX | LN-DGR-KFS-M620-XX | LN-DGR-KFS-M620-XX | LN-DGR-KFS-M620-XX | LN-DGR-KFS-M620-XX |

